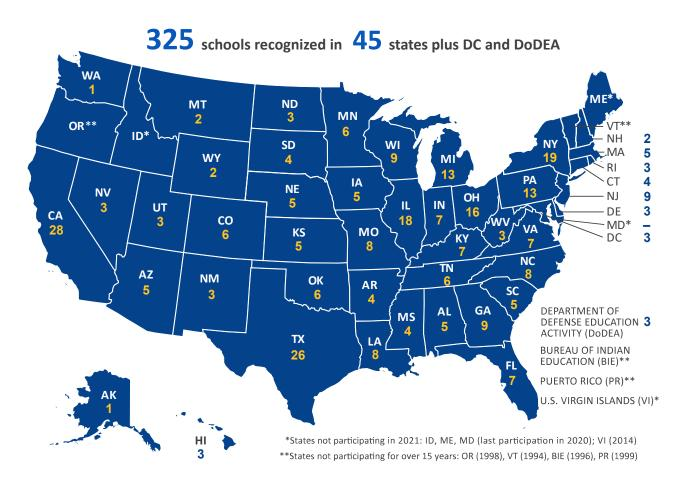
NATIONAL BLUE RIBBON SCHOOLS



302 PUBLIC SCHOOLS



23 NON-PUBLIC SCHOOLS



47% with 40% or more disadvantaged students

SCHOOL LEVEL



PRE-K-12 **ELEMENTARY**





MIDDLE

15%

HIGH

SCHOOL LEVEL

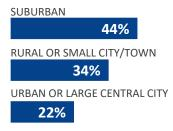




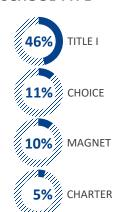
ELEMENTARY

K-12, HIGH

GEOGRAPHIC LOCALE



SCHOOL TYPE



GEOGRAPHIC LOCALE

SUBURBAN OR RURAL OR SMALL CITY/TOWN 65% URBAN OR LARGE CENTRAL CITY 35%

AFFILIATION

